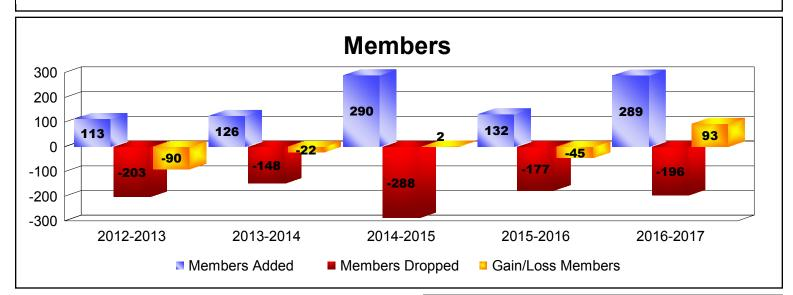
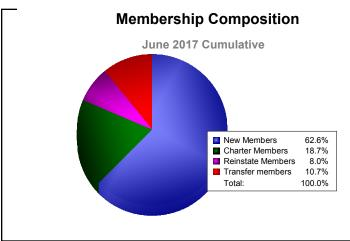
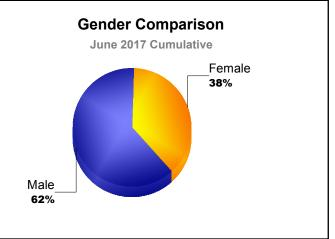
Year	New Clubs	Dropped Clubs	Gain/ Loss Clubs	New Members	Charter Members	Reinstate Members	Transfer Members	Total Member Added	Total Members Dropped	Gain/ Loss Members
2012-2013	0	-3	-3	104	1	3	5	113	-203	-90
2013-2014	0	-1	-1	103	0	18	5	126	-148	-22
2014-2015	1	-3	-2	186	70	28	6	290	-288	2
2015-2016	0	-1	-1	127	2	2	1	132	-177	-45
2016-2017	2	-1	1	181	54	23	31	289	-196	93
Average	1	-2	-1	140	25	15	10	190	-202	-12
2 1 0 -1 -2 -3	0 -3	-3	_0	-1	-3	-2	0	-1 -1		
-3	2012-2013		2013-2014		2014-20	015	2015-2016		2016-2017	
			New Clubs		Dropped	Clubs 🗧 Ga	Gain/Loss Clubs			







MBR0065